Underfloor distributor systems



Catalogue







Introduction/Infos Introduction Selection/ Standards and Our model series Construction applications in comparison 0 0 Pages 3-7 Page 3 Page 4 Page 5 Pages 6-7 **PICCOLINO** PIAZZA PIAZZA PIAZZA PIAZZA VESUVIO **PIAZZA** 1000 540 Overview 700 **VESUVIO PICCOLINO** Pages 8-14 Page 9 Page 10 Page 8 Page 11 Pages 12-13 Page 14 CAMPETTO CAMPETTO S CAMPETTO M CAMPETTO L CAMPETTO XL CAMPETTO XXL **CAMPETTO** Overview Pages 16-29 Pages 16-19 Pages 20-21 Pages 22-23 Pages 24-25 Pages 26-27 Pages 28-29 PIAZZETTA MOBILE **ROTRANT** RETRANT **PIAZZETTA MOBILE ROTRANT** RETRANT Pages 30-35 Pages 30-31 Pages 32-33 Page 34 Page 35 Sash locks Sash locks Applications **Applications**

Pages 15, 38, 39

Pages 36-37

Pages 36-39

Introduction

Thanks to our Underfloor distributor system electrical power is now available everywhere without complicated temporary installations! As with all products, we give much importance to high-quality components and workmanship. We use for example only hard rubber distributor boxes with excellent technical characteristics.

Whether installed in- or outdoor, we provide customised solutions that will not disappoint you!

Benefits of our system

- electrical power is available anytime and just in seconds
- no power cable lying around, therefore no more stumbling
- temporary installations are no longer needed
- easy and quick closing after use
- automatic opening thanks to gas spring
- high security for operators, vehicles, pedestrians
- protection against vandalism thanks to lockable cover
- almost invisible when not in use
- maintenance-free and therefore no operating costs
- optional lid heating allows the opening even under severe winter conditions

Underfloor distributor systems can also provide the following connections:

- power
- water
- compressed air
- video, Audio
- telematics

Our services

- individual consultation
- proven product range
- tailor-made, customised solutions
- manufacturing from small to large quantities
- lifetime availability of spare parts
- technical drawing (if required in 3D)
- competent advice on installation

We use only high quality hard rubber distributor boxes and well proven components. This allows an impeccable, maintenance-free use for a many years.



Bern Federal court, Type PIAZZETTA



How do I make my selection?

The following questions are essential for the selection of the proper Underfloor distributor system:

1. What power connections are required?

Based on the number and Type of sockets and its protection, the size of the rubber distributor box is choosen. The rubber distributor is mounted in the lid of the underfloor power distributor. Contact us for more detailed information and clarifications.

Where is the underfloor power distributor system installed? Information on indoor or outdoor installation and Type of use is helpful for the optimal design of the device.

3. Should the underfloor power distributor withstand vehicle traffic? Each underfloor power distributor is designed for the specific needs. A system which needs to withstand vehicle traffic demands stronger construction as well as better foundation.

The CAMPETTO family can be used up to 25 t. If it should be demanded that trucks up to 40 t can drive on the unit PIAZZA must be choosen.

4. Shall it be possible to close the lid with plugged-in devices? Certain mounting depth is required if you want to use the underfloor distributor system with plugged in devices. This mounting depth is not always available e.g. if mounted on top of garage roofs.



5. Shall the lid be filled?

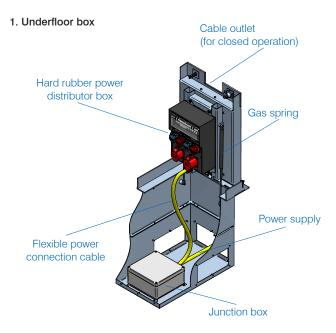
To be fitted in perfectly to it's environment, a fillable lid is needed. There are almost no limits to the kind of filling (cobblestones, wood, asphalt). The gas springs of the opening and closing mechanism are choosen for the individual lid weight.

6. Is drainage ensured?

In order to protect the underfloor distributor systems from water damage, it is necessary to ensure drainage.

Building of underfloor system GIFAS

For a complete underfloor distribution, you need three components:



2. Hard rubber power distributor boxes

The hard rubber power distributor boxes which are used in our underfloor distributor systems have following features:







Type 7800 e.g., or ...

...Type 7400, or...

... Type 1616

- high impact resilience
- temperature resistance (–45°C to +80°C)
- high resistance to chemicals
- resistance to aging
- electrical strength of 26'000 V at a housing thickness of 10 mm

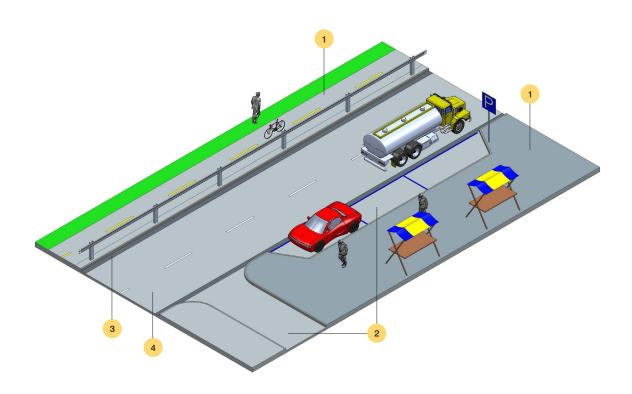
3. Junction boxes

Each underfloor distributor system is supplied ready for installation, only power supply cable must be connected to the junction box.





Standards / Applications



Group	EN124	User zone	Test force	Load*	Wheel load
Group 1	A15	Pedestrians / cyclists	15 kN	1.0t	0.6t
Group 2	B125	Pedestrian areas / car parking areas	125 kN	8.3t	5.0 t
Group 3	C250	Roadside gutters	250 kN	16.6t	6.5t
Group 4	D400	Roadways	400 kN	26.6t	11.0t
Group 5	E600	Areas with a high wheel load such as port facilitie aircraft operation areas	600 kN	40.0 t	16.0t
Group 6	F900	Areas with a high wheel load such as aircraft operation areas	900 kN	60.0t	24.0t

^{*}The load corresponds to 2/3 of the test force. A standardised slight deformation may occur at this load depending on the clear width of the cover.

Our model series in comparison



Models	PIAZZA P1 = PIAZZA 1000 P2 = PIAZZA 700 P3 = PIAZZA 540	VESUVIO	PICCOLINO	CAMPETTO
Specifications			77777 77777 77777	
Max. load capacity	D400/40t (400kN)	D400 / 40 t (400 kN)	C250 / 25t (250 kN)	C250 / 25t (250 kN) D400 / 40t (400 kN)
Necessary installation depth	P1: min. 1'280 mm P2: min. 1'000 mm P3: min. 816 mm	min. 610 mm	min. 410 mm	S: 650 mm M: 650 mm L: 650 mm XL: 750 mm XXL: 760 mm
Lid *2	individually fillable	cast iron cover	chequered plate V2A *2	chequered plate V2A or individually fillable
Dimension cover	P1: 1'000×1'000×70 mm P2: 700×700×70 mm P3: 540×540×50 mm	Ø605 mm	200×200 mm	S: 400×600 mm M: 480×700 mm L: 550×700 mm XL: 600×900 mm XXL: 1'060×1'010 mm
Operating mode / cover	closed *1	closed *1	closed *1	closed *1
Heating	Yes	-	-	on request
Quality	stainless steel V2A	steel casting	stainless steel V2A	stainless steel V2A
Further technical details see page(s)	p. 8-11	p. 12-13	p. 14	p. 16-29

^{*1} These models include a cable exit flap for the outlet of access lines in closed state. Thus these models can be driven or walked over even in plugged mode.

 $^{^{\}star 2}$ Fillable version available on request

Our model series in comparison

Models	PIAZZETTA	MOBILE	ROTRANT	RETRANT
Specifications				
Max. load capacity	B125 / 12.5 t (125 kN) or C250 / 25 t (250 kN)	B125 / 12.5 t (125 kN) or C250 / 25 t (250 kN)	3t (30 kN)	3t (30 kN)
Necessary installation depth	min. 1'000 mm	min. 400 mm	min. 420 mm	min. 420 mm
Lid	individually fillable	project specific	chequered plate V2A	chequered plate V2A
Dimension cover	600×600 mm	individually	Ø 271 mm	380×280 mm
Operating mode / cover	open with protection occurs	distributor placed on top	closed *1	closed *1
Heating	on request	-	-	-
Quality	stainless steel V2A	stainless steel V2A	stainless steel V2A	stainless steel V2A
Further technical details see page(s)	p. 30-31	p. 32-33	p. 34	p. 35



	PIAZZA 1000	PIAZZA 700	PIAZZA 540
Max. load capacity	D400/40t (400kN)	D400/40t (400kN)	D400 / 40 t (400 kN)
Installation depth	min. 1'280 mm	min. 1'000 mm	min. 816mm
Lid	individually filled	individually filled	individually filled
Dimension cover	1'000×1'000×70 mm	700×700×70 mm	540×540×50 mm
Operating mode / cover	closed *1	closed *1	closed *1
Cover heating	Yes	Yes	Yes
Quality	V2A	V2A	V2A
Housing	open at the bottom	open at the bottom	open at the bottom
Hard rubber distributor boxes	2×Type 7900	1×Type 7800	1×Type 3020
Built-in connector	Type 3800	Type 3020	Type 2516
Measurement concrete tube	H = 470 mm, NW 1'000 mm	H = 470 mm, NW 800 mm	H = 570 mm, NW 450 mm
Cable outlet	180×140 mm	180×140 mm	80×80 mm
Gas spring supports	Yes	Yes	Yes
GIFAS scope of delivery	The complete stainless steel construction with fillable manhole cover including electrical distribution and junction box is on a concrete ring (H = 470 mm, W 1'000 mm), assembled and delivered.	The complete stainless steel construction with fillable manhole cover including electrical distribution and junction box is on a concrete ring (H = 470 mm, W 1'000 mm), assembled and delivered.	The complete stainless steel construction with fillable manhole cover including electrical distribution and junction box is on a concrete ring (H = 570 mm, W 1'000 mm), assembled and delivered.
Performances to be done by customer (on site/on construction site)	 Filling of the tank lid Provision of lower concrete ring Pit cover is not watertight, so for sufficient drainage of the duct to provide on-site Excavation work Standardised technical and installation of construction Built-in connecter must be mounted on concrete pipe 	 Filling of the tank lid Provision of lower concrete ring Pit cover is not watertight, so for sufficient drainage of the duct to provide on-site Excavation work Standardised technical and installation of construction Built-in connecter must be mounted on concrete pipe 	 Filling of the tank lid Provision of lower concrete ring Pit cover is not watertight, so for sufficient drainage of the duct to provide on-site Excavation work Standardised technical and installation of construction Built-in connecter must be mounted on concrete pipe
Further technical details see page	p. 9	p. 10	p. 11

^{*1} These models include a cable exit flap for the outlet of access lines in closed state. Thus these models can be driven or walked over even in plugged mode.



PIAZZA 1000

Solid stainless steel construction approx. 1'000×1'000 mm, load capacity up to 400 kN, gas spring for easier opening, can be filled up with any material, custom-designed distributor boxes.

Filling up of the lid: The lid with a depth of 70 mm can be filled up with any material required to match the surrounding area.

Cover lock: The lock is fitted underneath the cable exit flap.

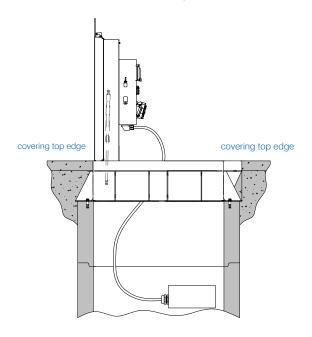
Heating: A self-regulating heating strip is positioned in the pit cover to ensure simple opening even in frost.

Cable-exit: $150 \times 125 \text{mm}$ is integrated in the cover (flap opening $180 \times 140 \text{mm}$).

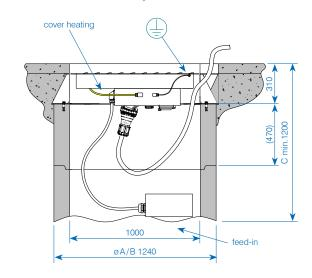
The customer has to provide a substructure conforming to standards, the correct assembly of the pit (load capacity 400 kN) and the relevant drainage.

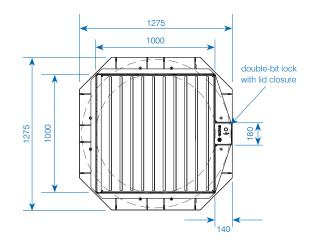
Item no.	Designation
116120	PIAZZA 1000 Underfloor distributor complete, incl. concrete tube, excl. distributor box
010851	Connection set 3020 for Underfloor distributor system with clamp web 5×16 mm², 2×cable glands M40
010852	Connection set 3800 for Underfloor distributor system with clamp web 5×35 mm ² , 2×cable glands M50

Side view, open



Side view, closed









PIAZZA 700

Solid stainless steel construction approx. $700\times700\,\mathrm{mm}$, load capacity up to $400\,\mathrm{kN}$, gas spring for easier opening, can be filled up with any material, custom-designed distributor boxes.

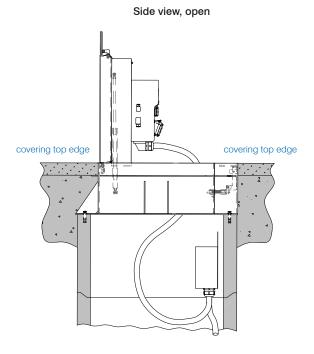
Filling up of the lid: The lid with a depth of 70 mm can be filled up with any material required to match the surrounding area.

Cover lock: The lock is fitted underneath the cable exit flap.

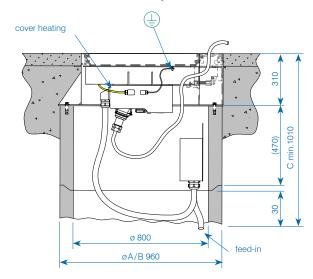
Heating: A self-regulating heating strip is positioned in the pit cover to ensure simple opening even in frost.

Cable-exit: $150\times125\text{mm}$ is integrated in the cover (flap opening $180\times140\text{mm}$).

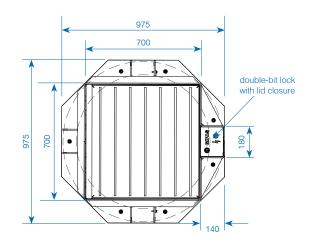
The customer has to provide a substructure conforming to standards, the correct assembly of the pit (load capacity 400 kN) and the relevant drainage.



Side view, closed



Item no.	Designation
011471	PIAZZA 700 Underfloor distributor complete, incl. concrete tube, excl. distributor box
010851	Connection set 3020 for Underfloor distributor system with clamp web 5×16 mm², 2×cable glands M40
010852	Connection set 3800 for Underfloor distributor system with clamp web 5×35 mm², 2×cable glands M50





PIAZZA 540

Solid stainless steel construction approx. 540×540 mm, load capacity up to 400 kN, gas spring for easier opening, can be filled up with any material, custom-designed distributor boxes.

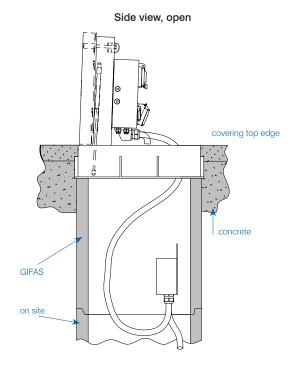
Filling up of the lid: The lid with a depth of 50 mm can be filled up with any material required to match the surrounding area.

Cover lock: The lock is fitted underneath the cable exit flap.

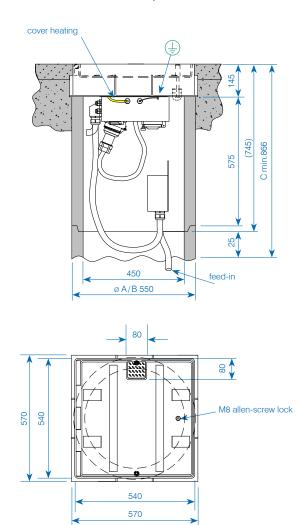
Heating: A self-regulating heating strip is positioned in the pit cover to ensure simple opening even in frost.

Cable-exit: 45×75 mm is integrated in the cover (flap opening 80×80 mm).

The customer has to provide a substructure conforming to standards, the correct assembly of the pit (load capacity 400 kN) and the relevant drainage.



Side view, closed



Item no.	Designation
014304	PIAZZA 540 Underfloor distributor complete, incl. concrete tube, excl. distributor box
010848	Connection set 2516 for Underfloor distributor system with clamp web 5×16 mm ² , 2×cable glands M32





VESUVIO

Solid steel construction with round cover \emptyset = 610mm and absorbing polyethylene insert, up to 400kN load capacity, gas springs for easier opening, modified cast-metal cover, distributor boxes according to customer requirements.

Cover lock: Is provided via an integrated spring bar lock.

Cover surface: Is a cast-metal surface and can not be filled up.

Connection cross-section: Maximum connection line $5\times16\,\text{mm}^2$ from connection socket to distributor box.

Cable-exit: Is integrated into the cast-metal frame $96 \times 64 \, \text{mm}$

The customer has to provide a substructure conforming to standards and a correct assembly of the pit (load capacity 400 kN and the relevant drainage).

	Item no.	Designation
√	020388	VESUVIO underfloor distributor incl. upper concrete tube , excl. power distributor/junction box
√	060668	VESUVIO underfloor distributor excl. concrete tubes , excl. power distributor/junction box

	Accessories/spare parts	
√	173776	Locking device kit for VESUVIO
	010848	Connection set 2516 for underfloor distributor system with clamp web 5×10 mm², 2×cable glands M32
	010851	Connection set 3020 for underfloor distributor system with clamp web 5×16 mm², 2×cable glands M40

Max. load capacity	D400/40t (400kN)
Installation depth	min. 610 mm
Lid	cast iron cover finish
Dimension cover	Ø 605 mm
Operating mode / cover	closed *1
Cover heating	-
Quality	steel casting
Housing	open at the bottom
Hard rubber distributor boxes	Type 7700
Built-in connector	5×16mm²
Measurement concrete tube	H = 500 mm, NW 600 mm
Cable outlet	96×64mm
Gas spring supports	Yes
GIFAS scope of delivery	The entire cast-metal pit cover, including distributor box and connection socket, is fitted and supplied on a concrete tube (H = 500 mm, NW 600 mm).
Performances to be done by customer (on site/on construction site)	 The lower concrete tube has to be provided by the customer. The pit cover is not sealed against surface water, which means that sufficient drainage of the pit must be provided by the customer. The excavation work and the correct assembly of the construction (GIFAS components included) conforming to standards must be carried out by the customer. The connection socket is fitted onto the lower concrete tube by the customer.

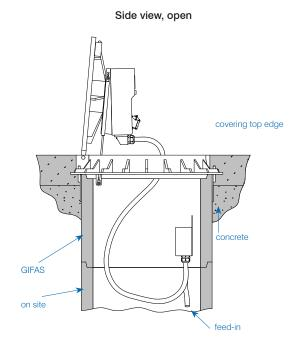
^{*1} These models include a cable exit flap for the outlet of access lines in closed state. Thus these models can be driven or walked over even in plugged mode.

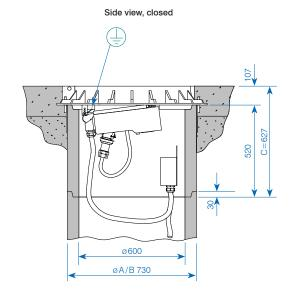
[✓] From stock, offer subject to prior sale

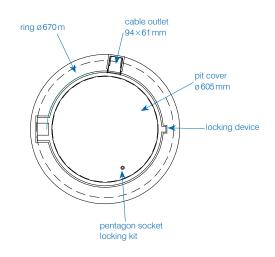
















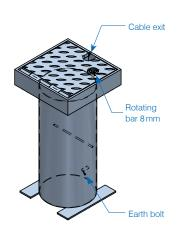
PICCOLINO

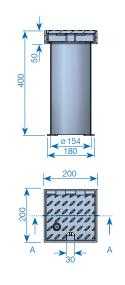
Solid stainless steel construction 200 \times 200 mm, load capacity up to 250 kN, with tube Ø 154 mm.

- The surface of the cover is made of chequered plate V2A (nonslip)
 Slip resistance: R11 according to standard DIN EN 16165
- To lock with a recessed, cover-flat stand-off square 8 mm made of stainless steel V2A
- Cable exit flap for the connection line outlet up to Ø25 mm provided in the pit cover

	Item no.	Designation
√	165120	PICCOLINO with chequered plate lid, empty, 2 keys included
		,
	216458	PICCOLINO with fillable lid, empty, 2 keys included

Max. load capacity	C250 / 25t (250 kN)
Installation depth	min. 400 mm
Lid	chequered plate V2A/fillable
Dimension cover	200×200×50 mm
Operating mode / cover	closed *1
Cover heating	-
Quality	stainless steel V2A
Housing	open at the bottom
Hard rubber distributor box	-
Built-in connector	Can be fitted with: - 1 GIFAS solid rubber distributor box Type 2516, protection rating: IP65 - 1 built-in socket CEE 5×32 A / 400 V in straight execution, IP67 - 1 safety contact built-in socket 230 V, IP68
Cable outlet	Cable up to Ø25mm
Gas spring supports	No
GIFAS scope of delivery	The stainless steel construction with shaft cover made of chequered plate V2A will be delivered ready for connection
Performances to be done by customer (on site/on construction site)	 Substructure of PICCOLINO has to be made along to standards Proper assembly of the shaft (load 250 kN) The pit cover is not sealed against surface water, which means that sufficient drainage of the pit must be provided by the customer







From stock, offer subject to prior sale

















The CAMPETTO product range is modular and can therefore be combined as required. The basic components are the core of every CAMPETTO. These consist of the "metal box", i.e. the CAMPETTO incl. cover and frame, the GIFAS power distribution box and the junction box which are mounted on a mounting plate.

After the basic components have been selected, the options are chosen depending on the customer's specifications or the project requirements: i.e. with or without a fillable lid, the adapter plates for the incoming feeding lines, with or without frame heating, and whether the cover is filled or equipped with a chequered plate insert. The individual CAMPETTO is ready for delivery once all these components have been assembled.

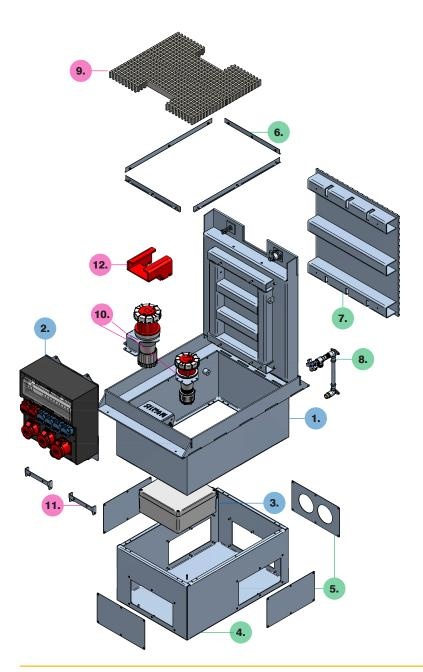
The available accessories can also be ordered and mounted after delivery: a step protection plate for additional safety; coupling brackets for pluggable connections; mounting brackets for the cable flap and the cable protection are available separately.

The aim of the CAMPETTO series is maximum adaptability, perfect coverage of as many applications in the range C250/D400 as possible, as well as easy availability and short delivery times for each selection.

If you have opted for a CAMPETTO, proceed as follows:

- Definition of the feeding lines, i.e. where the feedings (electricity, water, etc.) come from and the cross-sections; also if the CAMPETTO shall be equipped with a closed bottom part with drainage connection.
- Definition of the cover type, i.e. with a fillable lid or a chequered plate insert.
- 3. Selection of the accessories:
 - Step protection plate
 - Mounting brackets for coupling connections
 - Mounting bracket for the cable flap
 - Cable protection (with or without bracket)
- All accessories can be ordered and fitted after the installation of the CAMPETTO.

Please contact us regarding project specific dimensions and equipment requirements!



Base components

- 1) CAMPETTO with cover/frame
- 2) Power distribution box (on mounting plate)
- 3) Junction box (on mounting plate)

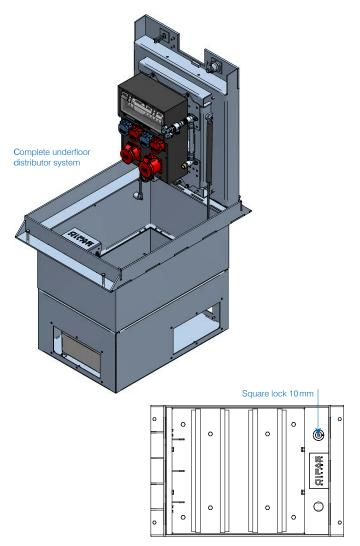
Optional components

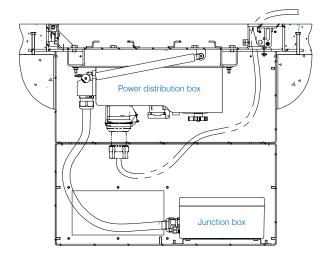
- 4) Bottom part incl. drainage connection
- 5) Adapter plates for feeding lines
- 6) Heating cable/frame heating set
- Chequered plate insert for cover slip resistance: R11 according to standard DIN EN 16165
- 3) Water connection, 3/4", stainless steel

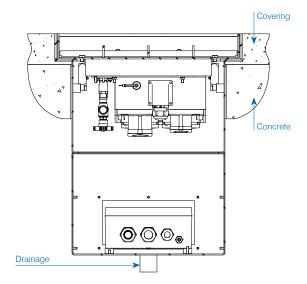
Accessories

- 9) Step protection Slip resistance: R13 according to DIN 51130
- 10) CEE63/5 or CEE125/5 coupling bracket
- 11) Mounting bracket for cable flap / cable protection
- 12) Cable protection


Detailed view based on example item no. 227025 (page 25)








The customer must ensure that the substructure complies with the relevant standards, that the floor box is installed correctly and that there is appropriate drainage.





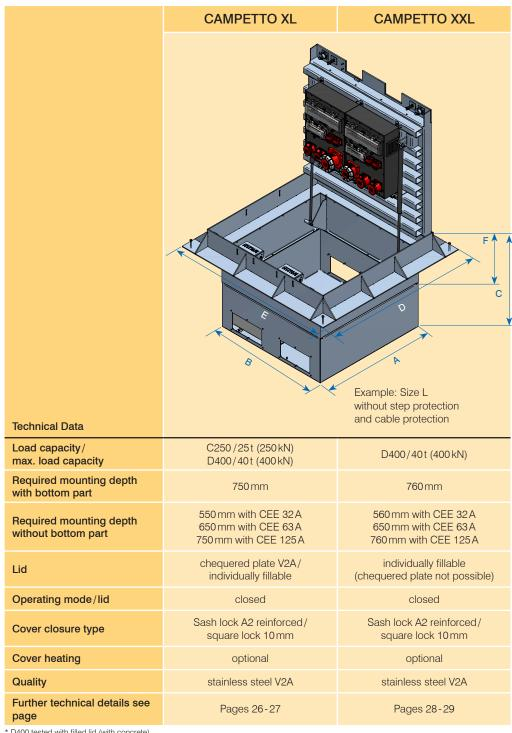
Junction box



Power distribution box



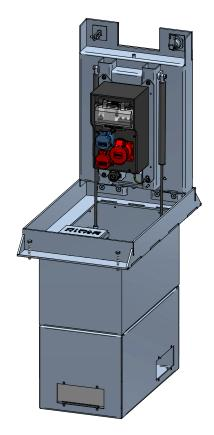
	CAMPETTO S	CAMPETTO M	CAMPETTO L
Technical Data	Example: Size L with step protection and cable protection		
Load capacity/ max. load capacity	C250 / 25t (250 kN) D400 / 40t (400 kN)	C250 / 25t (250 kN) D400 / 40t (400 kN)	C250 /25t (250 kN) D400 / 40t (400 kN)
Required mounting depth with bottom part	650 mm	650 mm	650 mm
Required mounting depth without bottom part	550 mm with CEE 32 A 650 mm with CEE 63 A	550 mm with CEE 32 A 650 mm with CEE 63 A	550 mm with CEE 32 A 650 mm with CEE 63 A
Lid	chequered plate V2A/ individually fillable	chequered plate V2A/ individually fillable	chequered plate V2A/ individually fillable
Operating mode/lid	closed	closed	closed
Cover closure type	Sash lock A2 reinforced/ square lock 10 mm	Sash lock A2 reinforced/ square lock 10 mm	Sash lock A2 reinforced/ square lock 10 mm
Cover heating	optional	optional	optional
Quality	stainless steel V2A	stainless steel V2A	stainless steel V2A
Further technical details see page	Pages 20-21	Pages 22-23	Pages 24-25
* D400 tested with filled lid (with concrete)			
CAMPETTO with cover/ frame (1)	CAMPETTO S	САМРЕТТО М	CAMPETTO L
Bottom part length (A)	550 mm	650 mm	650 mm
Bottom part width (B)	300 mm	380 mm	450 mm
Mounting depth (C)	650 mm	650 mm	650 mm
Frame length (D)	600 mm	700 mm	700 mm
Frame width (E)	400 mm	480 mm	550 mm
Mounting depth (F)	350 mm	350 mm	350 mm



^{*} D400 tested with filled lid (with concrete)

CAMPETTO with cover/ frame (1)	CAMPETTO XL	CAMPETTO XXL
Bottom part length (A)	850 mm	850 mm
Bottom part width (B)	500 mm	900 mm
Mounting depth (C)	750 mm	760 mm
Frame length (D)	900 mm	1'188 mm
Frame width (E)	600 mm	1'288 mm
Mounting depth (F)	400 mm	410 mm





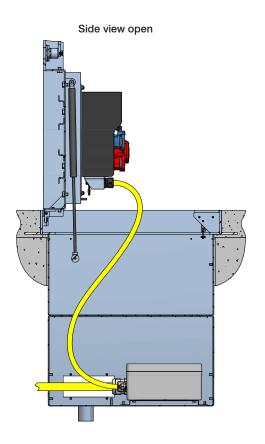
CAMPETTO in size S

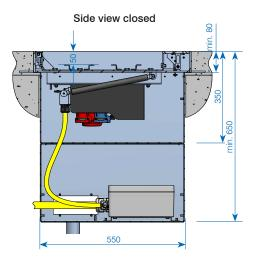
- The GIFAS hard rubber distribution box mounted on the cover can be equipped individually.
- The junction box is adapted to the connected loads and mounted in the bottom part.
- The mains supply can also be connected directly to the GIFAS hard rubber distribution box with a flexible cable.
- Design in V2A stainless steel.
- Quick and easy opening and closing, supported by gas springs.

Scope of delivery	The CAMPETTO including electrical distribution box and junction box is supplied fully assembled and prewired.
Work to be carried out by the customer	 The CAMPETTO is not surface water-proof, so adequate drainage must be provided by the customer Excavation work Professional installation of the system in compliance with the standards

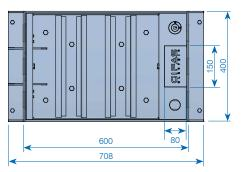
Applications








Cover view from above

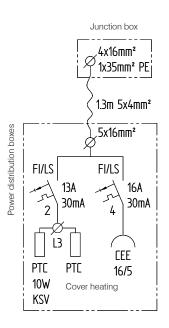


Example 1

Item no. 251982








Example 2

Item no. 247841

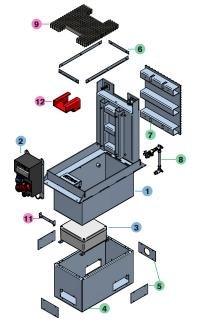






Assortiment

Item no.	Symbol output	Output	Line protection/ Personal protection
251982		1×CEE 16/5	max. pre-fuse 40 A
247841	6		




Accessories

	No.	Item no.	Designation
V	9	255376	Step protection
v	11	209412	Mounting bracket (cable flap/cable protection)
V	12	209416	Cable protection (option)

✓ Ab Lager, Zwischenverkauf vorbehalten





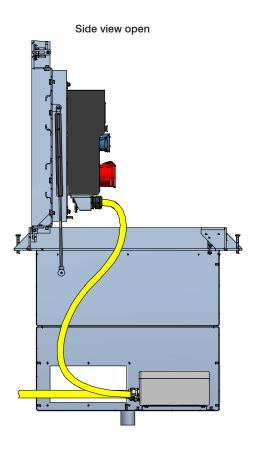
CAMPETTO in size M

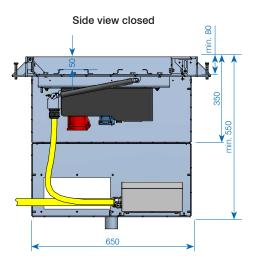
- The GIFAS hard rubber distribution box mounted on the cover can be equipped individually.
- The junction box is adapted to the connected loads and mounted in the bottom part.
- The mains supply can also be connected directly to the GIFAS hard rubber distribution box with a flexible cable.
- Design in V2A stainless steel.
- Quick and easy opening and closing, supported by gas springs.

Scope of delivery	The CAMPETTO including electrical distribution box and junction box is supplied fully assembled and prewired.
Work to be carried out by the customer	 The CAMPETTO is not surface water-proof, so adequate drainage must be provided by the customer Excavation work Professional installation of the system in compliance with the standards

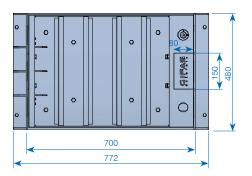
Applications



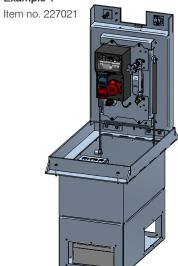





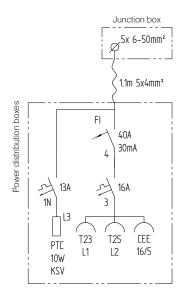
Cover view from above

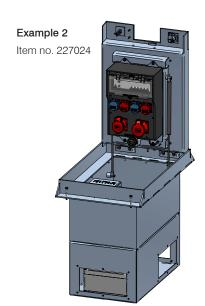


Example 1

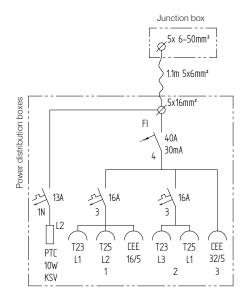




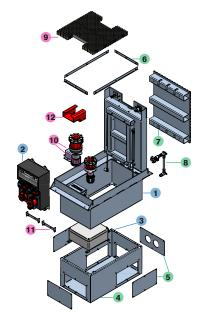








Assortiment



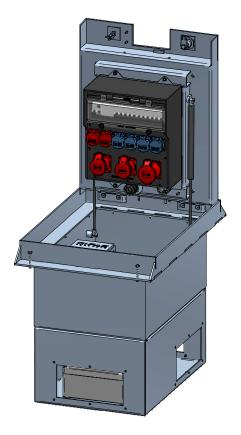
Item no.	Symbol output	Output	Line protection/ Personal protection
227021		1×T23 1×T25 1×CEE 16/5	max. pre-fuse 32A
227024		2×T23 2×T25 1×CEE 16/5 1×CEE 32/5	max. pre-fuse 32A

Accessories

	No.	Item no.	Designation
√	9	255377	Step protection
√	10	224822	CEE63 coupling bracket
√	10	224823	CEE125 coupling bracket
√	11	209412	Mounting bracket (cable flap/cable protection)
√	12	209416	Cable protection (option)

✓ From stock, offer subject to prior sale





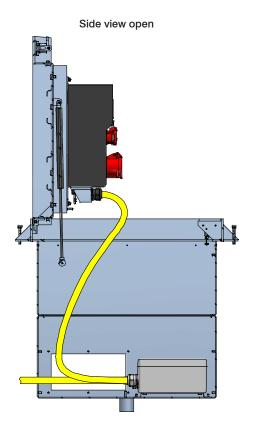
CAMPETTO in size L

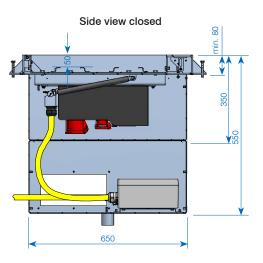
- The GIFAS hard rubber distribution box mounted on the cover can be equipped individually.
- The junction box is adapted to the connected loads and mounted in the bottom part.
- The mains supply can also be connected directly to the GIFAS hard rubber distribution box with a flexible cable.
- Design in V2A stainless steel.
- Quick and easy opening and closing, supported by gas springs.

Scope of delivery	The CAMPETTO including electrical distribution box and junction box is supplied fully assembled and prewired.
Work to be carried out by the customer	 The CAMPETTO is not surface water-proof, so adequate drainage must be provided by the customer Excavation work Professional installation of the system in compliance with the standards

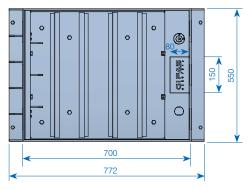
Applications



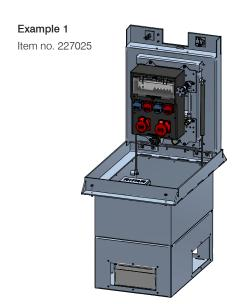




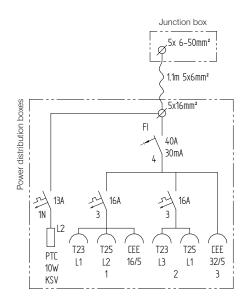
Cover view from above

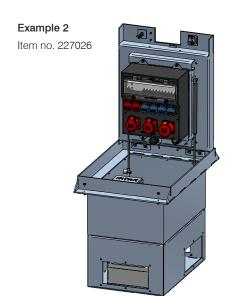


CAMPETTO L

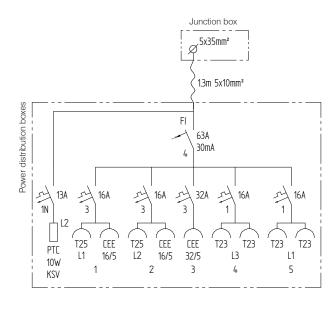


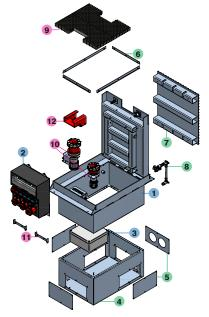












Assortiment

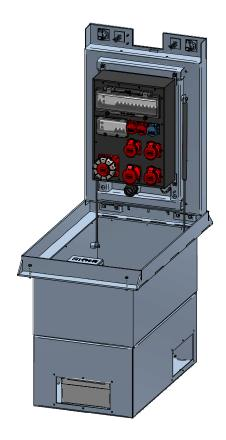
Item no.	Symbol output	Output	Line protection/ Personal protection
227025		2×T23 2×T25 1×CEE 16/5 1×CEE 32/5	max. pre-fuse 32A
227026		4×T23 2×T25 2×CEE 16/5 1×CEE 32/5	max. pre-fuse 63 A

Accessories

	No.	Item no.	Designation
√	9	255378	Step protection
√	10	224822	CEE63 coupling bracket
√	10	224823	CEE125 coupling bracket
√	11	209412	Mounting bracket (cable flap/cable protection)
√	12	209416	Cable protection (option)

 \checkmark From stock, offer subject to prior sale





CAMPETTO in size XL

- The GIFAS hard rubber distribution box mounted on the cover can be equipped individually.
- The junction box is adapted to the connected loads and mounted in the bottom part.
- The mains supply can also be connected directly to the GIFAS hard rubber distribution box with a flexible cable.
- Design in V2A stainless steel.
- Quick and easy opening and closing, supported by gas springs.

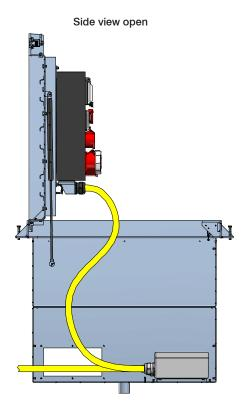
Scope of delivery The CAMPETTO including electrical distribution box and junction box is supplied fully assembled and prewired. Work to be carried out by the customer The CAMPETTO is not surface water-proof, so adequate drainage must be provided by the customer Excavation work Professional installation of the

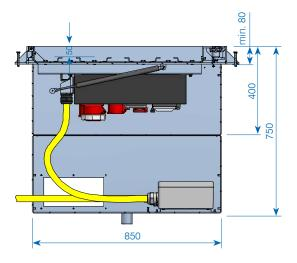
standards

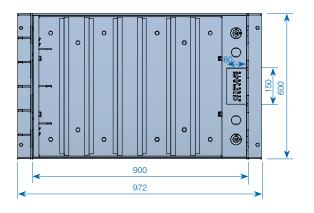
system in compliance with the

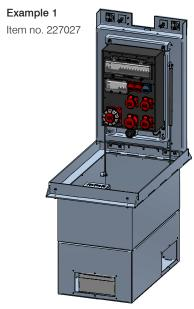
Applications



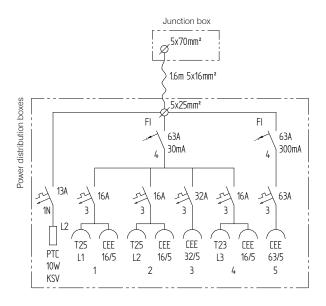


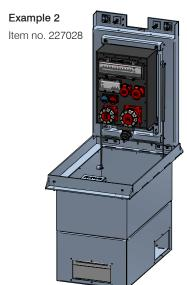




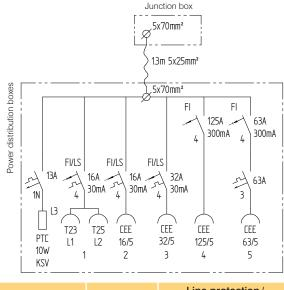












9

10

10

11

12

255379

224822

224823

209412

209416

.	Item	no.	Symbol output	Output	Line protection/ Personal protection
6	2270	027		1×T23 2×T25 3×CEE 16/5 1×CEE 32/5 1×CEE 63/5	max. pre-fuse 80 A
	2270	028		1×T23 1×T25 1×CEE 16/5 1×CEE 32/5 1×CEE 63/5 1×CEE 125/5	max. pre-fuse 125 A
A	ccesso	ries			
	No.	Item no.	Designation		

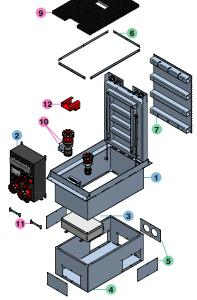
Step protection

CEE63 coupling bracket

CEE125 coupling bracket

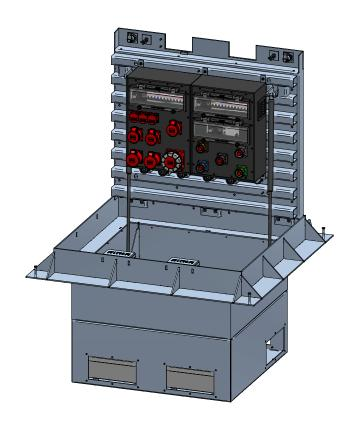
Cable protection (option)

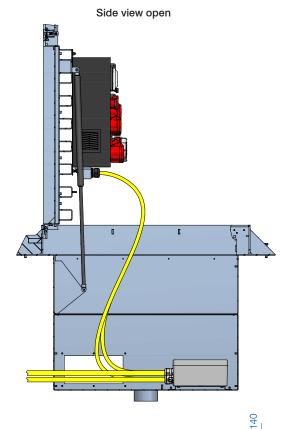
Mounting bracket (cable flap/cable protection)



✓ From stock, offer subject to prior sale







CAMPETTO in size XL

- The GIFAS hard rubber distribution box mounted on the cover can be equipped individually.
- The junction box is adapted to the connected loads and mounted in the bottom part.
- The mains supply can also be connected directly to the GIFAS hard rubber distribution box with a flexible cable.
- Design in V2A stainless steel.
- Quick and easy opening and closing, supported by gas springs.

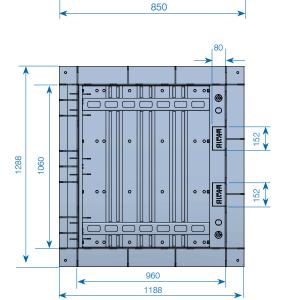
Scope of delivery The CAMPETTO including electrical distribution box and junction box is supplied fully assembled and prewired. Work to be carried out by the customer The CAMPETTO is not surface water-proof, so adequate drainage must be provided by the customer Excavation work

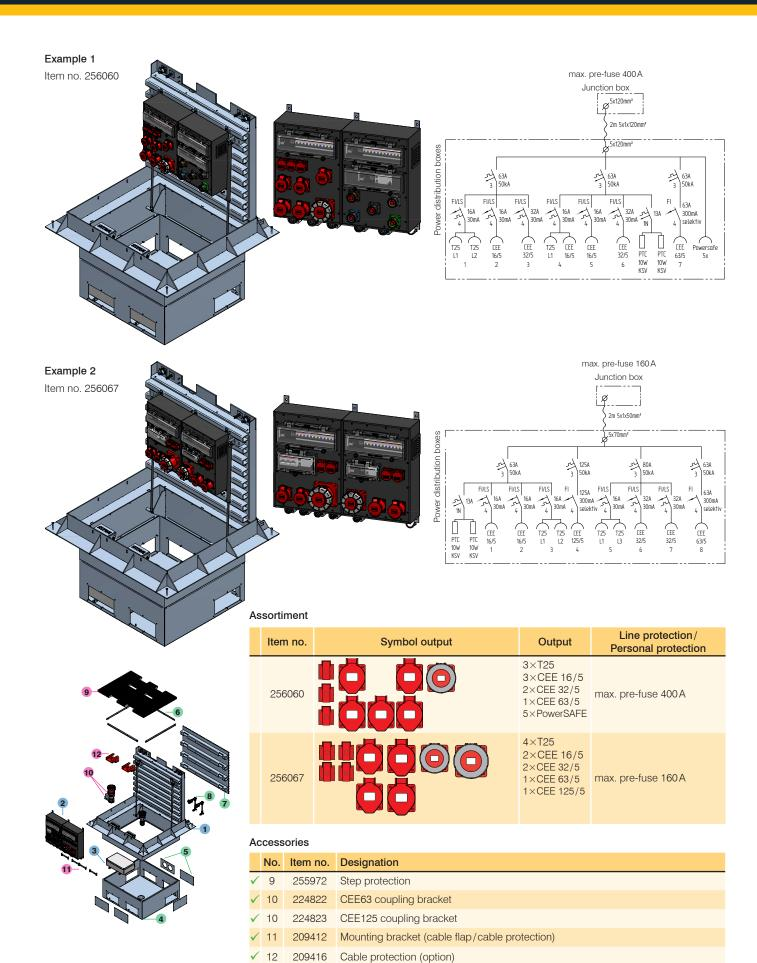
standards

 Professional installation of the system in compliance with the

Applications







✓ From stock, offer subject to prior sale





PIAZZETTA

- The PIAZZETTA can be individually fitted on both sides with hard rubber distributor boxes.
- The excavation system with gas springs, guided on slide bearings with A2 steel shafts, permits automatic extension at any time.
- Adjustable step protection plates provide protection against false steps and dirt deposits in the pit when open.
- The connection socket is modified for the connection values and should be placed on a prepared support.
- Standard concrete tube can be used.
- Top frame and pit cover for special GIFAS construction.

Max. load capacity	B125 / 12.5t (125 kN) or C250 / 25t (250 kN)
Installation depth	min. 1'000 mm
Lid	individually fillable
Dimension cover	individually
Operating mode / cover	open, with step protection plate
Cover heating	on request
Quality	stainless steel V2A
Housing	open at the bottom
Hard rubber distributor (max.)	max. 2×Type 7800/7900
Built-in connecter (max.)	5×35 mm²
Cable outlet	H = 1'000 mm, NW 600 mm
Gas spring	No
GIFAS components included	Yes
GIFAS scope of delivery	The entire lifting device, including distributor box, pit cover which can be filled up and connection socket (fully fitted onto the additional frame) is supplied by GIFAS. The top frame is also included.
Performances to be done by customer (on site/on construction site)	 The concrete tube needs to be provided by the customer The pit cover is not sealed against surface water, which means that sufficient drainage of the pit should be provided by the customer Excavation work Correct assembly of the constructions

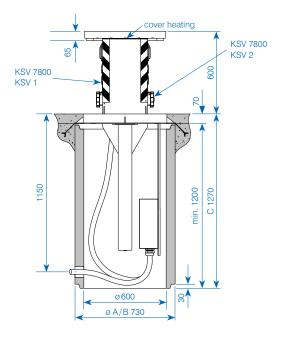
tion (GIFAS components included) conforming to standards must be carried out by the customer. This also applies to filling up the

reservoir

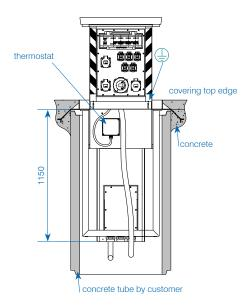
Item no.	Designation
012986	PIAZZETTA Lifting device V2A, two-sided for 2×7300/7700
023595	PIAZZETTA Lifting device V2A, one-sided for 7400/7700
079288	PIAZZETTA Lifting device V2A, two-sided for 2×7800/7900
018379	PIAZZETTA Lifting device V2A, one-sided for 7800/7900

	Accessories/spare parts			
	060122	Top frame/reservoir cover V2A for Type 600, B125 (12.5t)		
	014205	Top frame/reservoir cover V2A for Type 600, C250 (25t)		
	014311	Connection set 3020 for Underfloor distributor with clamp web $5\times35\text{mm}^2$, $2\times\text{cable glands M40}$		
	014313	Connection set 3800 for Underfloor distributor with clamp web $5\times70\text{mm}^2$, $2\times\text{cable glands M50}$		
	016146	Cover heating approx. 80 W with thermostat 5° C (-20 to $+30^{\circ}$)		
✓	013772	Square key 12 mm for lifting appliance		
	027352	Locking mechanism (down and in place condition)		

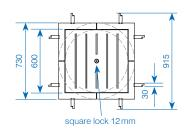
From stock, offer subject to prior sale

















MOBILE

A concrete tube with a diameter of 60cm is fitted by the customer. The pit top element supplied by Gifas is placed into the concrete tube in an base edge position. The pit cover and the supports are supplied with the distributor box to fit the pit top part. The pit cover is prepared for filling up as required with paving stones (H = 90mm). The customer is required to install a mains cable through into the concrete tube. If a flexible cable is laid, the coupling can be assembled directly. A junction box should be used for installation with rigid cables or if the power is fed off in a loop.

Before an event the pit cover needs to be removed, the plug connected to the coupling in the pit from the distributor box and the distributor box positioned in the pit top element.

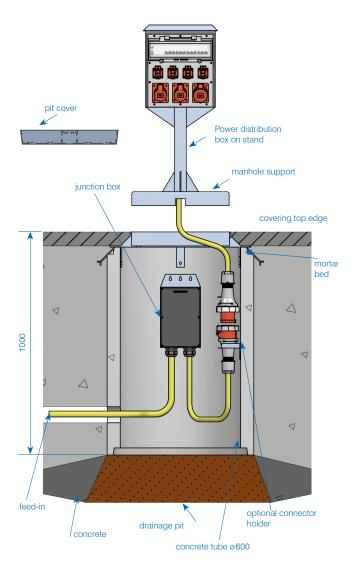
Item no.	Designation
023556	MOBILE Top stands V2A, can be fitted on one side with Type 7700, height 900 mm
023361	MOBILE Top stands V2A, can be fitted on both sides with Type 7700, height 900 mm
023352	MOBILE Pit frame V2A, for tube Ø60mm, inner dimensions: 488×488×70mm, load capacity B125
023353	MOBILE Pit frame V2A, for tube Ø60 mm, inner dimensions: 488×488×70 mm, load capacity C250
023356	MOBILE Pit cover V2A, can be filled up, consistent with Item no. 023352, outer dimensions: 488×488×70 mm, load capacity B125
023358	MOBILE Pit cover V2A, can be filled up, consistent with Item no. 023353, outer dimensions: 488×488×70 mm, load capacity C250

	Accessories/spare parts		
	011480	Connection set 2516 for distributor system with clamp web 5×10 mm², 2×cable glands M32, CEE 63/5 coupling	
	033230	Connection set 3020 for distributor system with clamp web 5×35 mm², 3×cable glandsM40, CEE 63/5 coupling	
✓	020402	A2 fitting for CEE 63/5 coupling	
	011695	Lid lifter	

Max. load capacity	B125 / 12.5t (125 kN) or C250 / 25t (250 kN)
Installation depth	min. 400 mm
Lid	individually
Dimension cover	individually
Operating mode / cover	distributor placed on top
Cover heating	-
Quality	stainless steel V2A
Housing	-
Hard rubber distributor (max.)	2×Type 7700 or max. 2×Type 7900
Built-in connecter (max.)	5×35 mm²
Cable outlet	individually
Gas spring	No
GIFAS scope of delivery	The MOBILE is supplied ready for connection with fitted GIFAS hard rubber distributor box, according to your measurements and component requirements. If required we supply the pit top section and top frame incl. cover to fit base plate, zinc-plated or rust-free ST 37. There is also a connection set with connection socket available, or a connection cable and coupling.
Performances to be done by customer (on site/on construction site)	 The pit cover is not sealed against surface water; drainage of the pit should be provided by the customer Excavation work The correct assembly of the pit cover conforming to standards must be carried out by the customer The connection socket is also required to be fitted in the pit by

the customer

[✓] From stock, offer subject to prior sale











ROTRANT

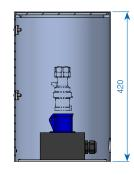
GIFAS underfloor pit for limited space

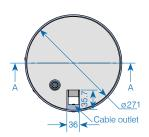
- Additional security by «lid system», thus no obstacle through the lid state in open mode
- Simple installation by drilling one hole
- Robust steel construction with dimensions:
- $L\times \emptyset = 420\times 271$ mm, load capacity up to 30kN Cover: cover made from V2A stud plate with turning bolt lock and
- Casing material: steel tube ST37 coated against corrosion
- Weight: approx. 19kg

	Item no.	Designation
	081098	ROTRANT Underfloor distributor complete incl. solid rubber enclosure Type 1212 black; 1×CEE 3/16A 230V IP 67, 1×cable glands M25
√	141658	ROTRANT Underfloor distributor empty

Max. load capacity	3t (30kN)
Installation depht	min. 420 mm
Lid	chequered plate V2A
Dimensions cover	Ø271mm
Operating mode / cover	closed*
Cover heating	-
Quality	stainless steel V2A
Housing	open at the bottom
Hard rubber distributor (max.)	Type 1212
Built-in connecter (max.)	-
Cable outlet	$L \times D = 420 \times 271 \text{mm}$
Cable	Yes
Gas spring	No
GIFAS scope of delivery	The stainless steel construction with pit cover from chequered plate V2A will be assembled and ready for connection.
Performances to be done by customer (on site/on construction site)	 Substructure of ROTRANT has to be made along to standards Proper assembly of the shaft (load 125kN) The pit cover is not sealed against surface water, which means that sufficient drainage of the pit must be provided by the customer







^{*} These models include a cable exit flap for the outlet of access lines in closed state. Thus these models can be driven or walked over even in plugged mode.

[✓] From stock, offer subject to prior sale



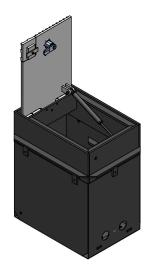
RETRANT

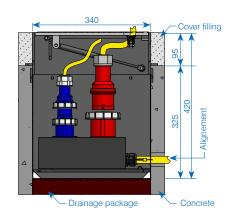
- GIFAS underfloor pit for limited space

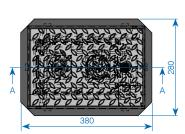
 High security by GIFAS «double pressure execution»- cover is held securely closed without lock
- Robust steel construction with dimensions: $L\times W\times D=380\times 280\times 420$ mm, load capacity up to 30 kN
- Cover: cover made from V2A stud plate with turning bolt lock and cable exit flap
- Weight: approx. 19kg

	Item no.	Designation
	101647	RETRANT Underfloor distributor complete incl. solid rubber enclosure Type 2516 black; 1×CEE 3×16A/230V IP67 1×CEE 5×16A/400V IP67, 1×cable gland M25
v	039447	RETRANT Underfloor distributor empty

Max. load capacity	3t (30 kN)
Installation depht	min. 420 mm
Lid	chequered plate V2A
Dimensions cover	380×280 mm
Operating mode / cover	closed*1
Cover heating	+
Quality	stainless steel V2A
Housing	closed at the bottom
Hard rubber distributor (max.)	Type 2516
Built-in connecter (max.)	+
Cable outlet	$L \times B \times T = 380 \times 280 \times 420 \text{mm}$
Cable outlet	Yes
Gas spring	Yes
GIFAS scope of delivery	The stainless steel construction with pit cover from chequered plate V2A will be assembled and ready for connection.
Performances to be done by customer (on site/on construction site)	 Substructure of RETRANT has to be made along to standards Proper assembly of the shaft (load 30 kN) The pit cover is not sealed against surface water, which means that sufficient drainage of the pit must be provided by the support.







be provided by the customer

From stock, offer subject to prior sale

^{*1} These models include a cable exit flap for the outlet of access lines in closed state.

Thus these models can be driven or walked over even in plugged mode.



For PIAZZA 700, PIAZZA 1000, ROTRANT, RETRANT

	Sash lock	Keys
✓	Item no. 012009: Sash square lock 8 mm	Item no. 011691: Square lock key 8 mm
~	Item no. 058730: Sash triangle lock 8 mm	Item no. 047659: Triangle lock key 8 mm
~	Item no. 013861: Sash lock double-bit 3 mm	Item no. 011527: Key double-bit 3 mm
	Item no. 035254: Sash lock semicircular 13mm	Item no. 035255: Key semicircular 13 mm
~	Item no. 056584: Sash square lock 6 mm	Item no. 011692: Square lock key 6 mm

 $[\]checkmark$ From stock, offer subject to prior sale

For CAMPETTO S, M, L, XL, XXL

		Sash lock		Keys
•	/	Item no. 170432: Sash lock A2 reinforced / Square lock 10 mm	✓	Item no. 173840: Square lock key 4-Kant 10 mm
•	/	Item no. 203501: Sash lock A2 reinforced / semicircular 13 mm	✓	Item no. 203503: Key semicircular 13mm
•		Item no. 241048: Sash lock A2 reinforced / triangular 11 mm	√	Item no. 251737: key triangular 11 mm



























News about the assortment and specific solutions you can find on our website:

www.gifas.ch



